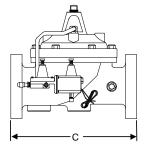
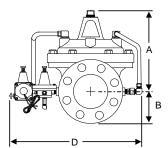
PRESSURE REDUCING/SURGE ANTICIPATION

NORMALLY CLOSED VALVE





SPECIFICATIONS:

Operating Pressure: Regulating Range: Voltage Operating Range: Low Current Requirement: 0.40 A at 24 VAC Assembly:

2 to 200 PSI 5 to 125 PSI 22-28 VAC Valve comes fully assembled

MATERIALS

End Connections: Stem, Nut & Spring: **Diaphragm:** Disc: **Disc Retainer:** Diaphragm Washer: **Disc Guide Seat: Cover Bearing: Optional:**

Flanged 150 ANSI Stainless Steel Nylon-Reinforced Buna-N Buna-N Cast Iron Cast Iron Bronze Bronze Purple Solenoid for Reclaimed Water

DIMENSIONS & WEIGHTS (NOMINAL)

SIZE	MODEL NO.	A (IN)	B (IN)	C (IN)	D (IN)	APPROX SHIP WT IN LBS			
4"	2250P	10.62	4.50	15.00	17.50	140			
6"	2250Q	13.38	5.50	20.00	21.75	280			
8"	2250R	16.00	6.75	25.38	26.00	500			

PRESSURE LOSS (PSI) AT VARIOUS FLOWRATES

SIZE	FLOWRATE (GPM)																										
OILL	100	200	300	400	500	600	700	800	900	1000	1100	1200	1300	1400	1500	1600	1700	1800	1900	2000	2100	2200	3000	3100	3200	3300	3400
4"		1.0	2.3	4.0	6.3	9.0	12.3	16.0	20.3													(CONSU	ILT WI	TH FA	CTOR	(
6"	USE 1 PSI			0.8	1.2	1.7	2.3	3.0	3.8	4.7	5.7	6.8	8.0	9.3	10.6	12.1	13.7	15.3	17.1	18.9	20.8		IN	I THIS	RANG	E	
8"		DRC	OP IN T	'HIS RA	ANGE		0.8	1.1	1.4	1.7	2.0	2.4	2.9	3.3	3.8	4.3	4.9	5.5	6.1	6.7	7.4	8.2	15.2	16.2	17.3	18.4	19.5

APPLICATIONS

The 2250 Pressure Reducing Surge Anticipation Solenoid valve offers maximum performance combined with the reliability you have come to expect from Griswold Controls. Intended for use in medium to large irrigation systems, the valve can be used on slopes, banks and hilly terrain with no performance loss, making it the right choice for golf course irrigation. The 2250 is designed as a normally closed master valve for systems with high supply pressure and fast-acting valves. The 2259_R can be used with Reclaimed Water.

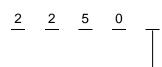
This specification © 2016 Griswold Controls



4" - 8"

PRESSURE REDUCING/SURGE ANTICIPATION

MODEL NUMBER SELECTION



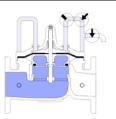
Select a size (4"=P, 6"=Q, 8"R)



DESCRIPTION:

- Normally Closed: Energize Solenoid to Open Valve, De-Energize to Close Valve
- Lightning Protected
- Watertight Epoxy Molded Solenoid Coil
- Slow Closing
- Surges Above Setting Are Automatically Relieved
- "No Surge or Hammer" Operation
- Will Throttle Against Flow Without Chatter
- Diaphragm-Disc Assembly Guided by Stainless Steel Stem in All Positions
- Completely Serviceable Without Removing Valve Body from the system

THEORY OF OPERATION



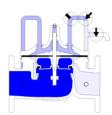
FULL OPEN OPERATION

When pressure in the cover chamber is relieved to a zone of lower pressure, the line pressure at the valve inlet opens the valve, allowing full flow.



TIGHT CLOSING OPERATION

When pressure from the valve inlet is applied to the cover chamber, the valve closes drip-tight.

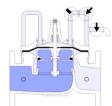


PRESSURE REDUCTION

When the pressure in the system increases, the regulating pilot restricts the amount of fluid leaving the upper chamber. This causes the diaphragm to decrease the flow through area of the valve, reducing pressure system to its preset point.



2803 Barranca Parkway, Irvine, CA 92606 (949) 559-6000 Fax (949) 559-6088 www.GriswoldControls.com



PRESSURE COMPENSATION

When the flow demand in the system increases, the regulating pilot allows more fluid to leave the upper chamber. This causes the diaphragm to increase the flow through area of the valve, raising pressure system to its preset point.



SURGE ANTICIPATION

In the event of a surge, the regulating pilot restricts the amount of pressure to the upper chamber, closing the valve. To prevent Hammer, a relief pilot opens to relieve the surge pressure.

3/16 F-4242E

